

# S19-310HFP Frost-Proof Drench Shower and Eye/Face Wash Unit

- Complies with American National Standard Z358.1-2009
- Simultaneous Operation Drench Shower and Eye/Face Wash
- Galvanized Steel Protected with BradTect® Safety Yellow Coating
- Universal Identification Sign and Inspection Tag Included
- Full, One-Year Warranty
- Patent Pending

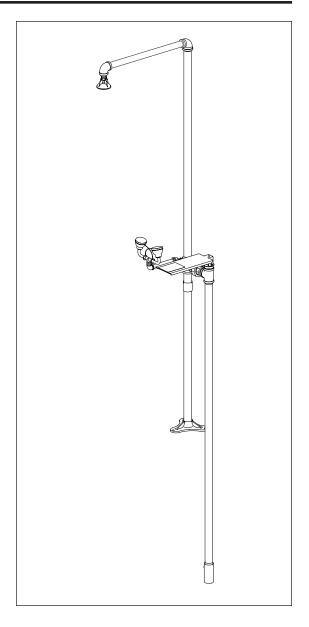
## **Specifications**

Simultaneous Operation Drench Shower and Eye/Face Wash Unit is made specifically for areas subject to freezing. This unit saves space and fits easily into any work environment. Shower valve and eye/face wash valve operate quickly by a large, highly visible push handle. Shower provides a superior washdown with a more even spray pattern. Safe, steady water flow under varying water supply conditions from 30–90 PSI is assured by integral flow control in the sprayhead assembly. NOTE: The ANSI Z358.1 standard requires an uninterruptible supply of flushing fluid at a minimum 30 PSI flowing pressure. Eye/face wash sprayheads contain an antimicrobial agent to protect the sprayheads.

This plumbing fixture is not intended to dispense water for human consumption through drinking or for preparation of food or beverages.

Model	Description
□ \$19-310HFP	Frost-Proof Drench Shower and Eye/Face Wash Unit
□ \$19-2100	Navigator EFX25 - Emergency Thermostatic Mixing Valve





Emergency Fixtures Document No. 4570

Page 1 of 3 This information is subject to change without notice. 5/20/11 © 2012 Bradley P.O. Box 309, Menomonee Falls, WI 53052-0309 Phone: 800.BRADLEY (800.272.3539) Fax: 262.251.5817 bradleycorp.com

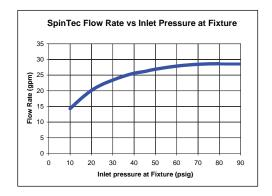


# S19-310HFP Frost-Proof Drench Shower and Eye/Face Wash Unit

# **Standard Equipment**

### SpinTec<sup>™</sup> Showerhead

3.1" (78.7mm) diameter highly visible yellow impact-resistant plastic. SpinTec drench showerhead features integral 26 GPM flow control, conserving water and helping to accurately size your tepid water system.



## **Shower Valve**

Chrome-plated brass 1" NPT stay-open ball valve. Operated by a stainless steel pull rod with triangular handle.

#### Eye/Face Wash Sprayhead Assembly

Twin perforated-disc eye/face wash heads with protective sprayhead covers, operated by a large, highly visible stainless steel push handle. Safe, steady water flow under varying water supply conditions from 30–90 PSI is assured by integral flow control in the sprayhead assembly.

#### Frost-Proof Shower and Eye/Face Wash Valve (Simultaneous Operation)

1" NPT stay-open valve. Hand operated by a large, highly visible stainless steel push handle.

#### **Pipe and Fittings**

Galvanized steel protected with BradTect<sup>®</sup> safety yellow coating. Standard depth is 36". Special order for other bury depths.(18"-48"-60"-72").



Special order depths are non-returnable.

### Water Supply

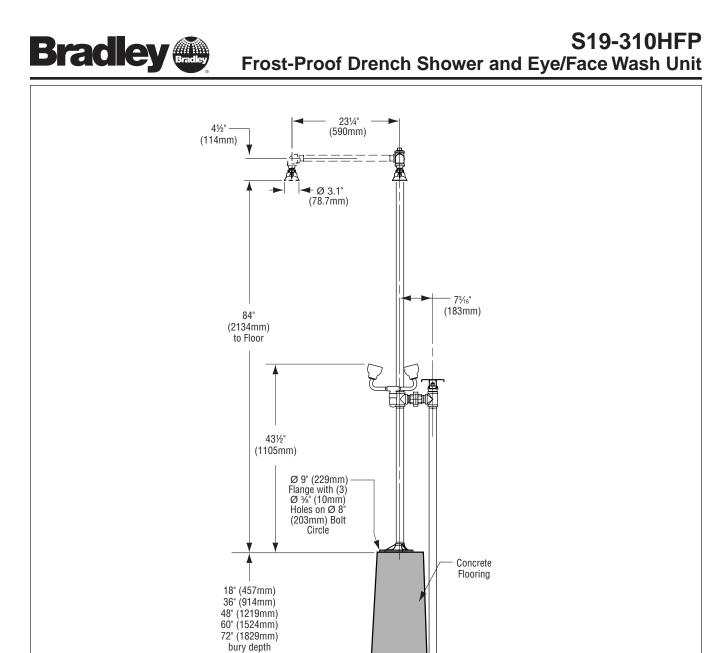
11⁄4" NPT.



Local codes may require the installation of a backflow prevention valve to complete proper installation. Compliance with local codes is the responsibility of the installer. Valve must be tested annually to verify that it is functioning properly. Backflow prevention valves are not included with the fixture and may be supplied by the contractor or purchased from Bradley Corporation.

Emergency Fixtures Document No. 4570

Page 2 of 3 This information is subject to change without notice. 5/20/11 © 2012 Bradley P.O. Box 309, Menomonee Falls, WI 53052-0309 Phone: 800.BRADLEY (800.272.3539) Fax: 262.251.5817 bradleycorp.com





All dimensions assume standard thread engagement. Variations in manufacturing allow for +/- 1/8" (3mm) per threaded joint. To find the tolerance of a dimension, add the number of thread joints in between a dimension and multiply it by 1/8" (3mm).

1¼" NPT Supply Inlet NOTE: 1¼" NPT

drain down waste

to spill on grade,

french drain or other safe waste.

NOTE: Not less than 3 cubic

and below drain down waste

outlet for drainage.

yards of crushed stone around



Page 3 of 3 This information is subject to change without notice. 5/20/11 © 2012 Bradley P.O. Box 309, Menomonee Falls, WI 53052-0309 Phone: 800.BRADLEY (800.272.3539) Fax: 262.251.5817 bradleycorp.com